# Chehalis River Basin

-- New --Foundation Flood Opening Program

> 7:00 p.m., March 19, 2015 Bucoda Community Meeting



## What are foundation flood openings?

- Permanent wall openings that allow for free and automatic passage of water in both directions.
- Windows, doors, garage doors are not flood openings.

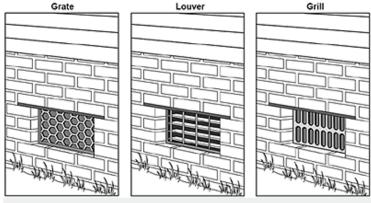


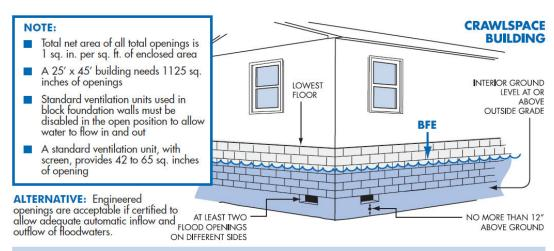
Figure 15. Typical Flood Opening Covers (source: FEMA)



## Why are foundation flood openings important?

 Openings equalize hydrostatic flood forces (pressure) that can damage homes and foundations.

#### **Enclosures Below the BFE**



Solid perimeter wall foundations can enclose flood-prone space. A crawlspace is a good way to elevate just a couple of feet. In all cases, the following are required: openings/vents, elevated utilities, flood resistant materials, and limitations on use.





#### How do I know if I need foundation flood openings?

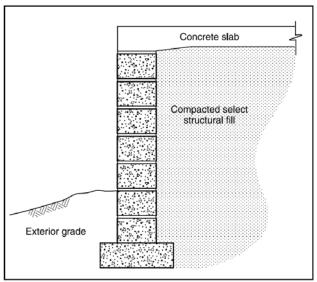


Figure 8. Back-filled stem wall foundation (openings not required)

← No (insurable flood damage unlikely)



Yes (insurable flood damage likely) →



What do foundation flood openings look like after they are properly installed?

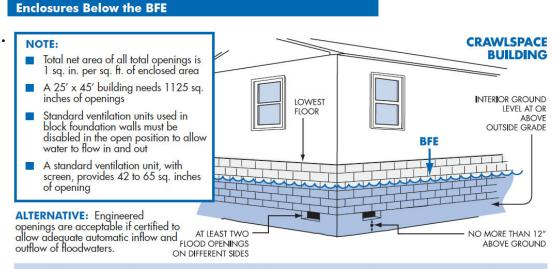


Example of Completed Retrofit (foundation has both air and flood vents)



#### What are properly installed foundation flood openings?

- At least two openings totaling at least one square inch for every square foot of enclosed flood area.
- 2. Bottom of openings must be no higher than one foot above grade.
- 3. Openings with screens, louvers, valves, or other coverings must allow for automatic entry and exit of floodwaters.
- Openings must be on at least two sides of enclosed flood area.



Solid perimeter wall foundations can enclose flood-prone space. A crawlspace is a good way to elevate just a couple of feet. In all cases, the following are required: openings/vents, elevated utilities, flood resistant materials, and limitations on use.



What are properly installed foundation flood openings?



## Openings in Foundation Walls and Walls of Enclosures

Below Elevated Buildings in Special Flood Hazard Areas in accordance with the National Flood Insurance Program

Technical Bulletin 1 / August 2008

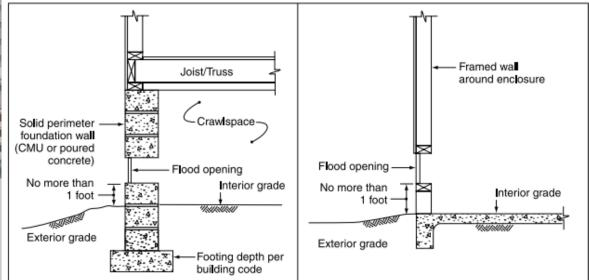


Figure 1. Typical enclosures with flood openings



https://www.fema.gov/media-library/assets/documents/2644

#### What is the new Foundation Flood Opening Program that is being offered?

- Optional program, NOT REQUIRED.
- 2. 100% costs covered, NO COST TO HOMEOWNERS.
- 3. Two qualified and experienced contractors:
  - Clean Space Northwest (Gale Culbert, Owner).
  - McCann Properties Plus (McCann's Properties Plus, Owner).
- 4. Two goals:
  - FEMA compliant foundations (safety, personal and property protection).
  - Lower flood insurance premiums (\$\$\$).
- 5. Funded by 2013-15 State Capital Budget.
- 6. Start in Bucoda.



## How do I get started? Am I eligible? How long will it take? Etc.

- 1. Four forms:
  - Form 1-2015 Property Owner Access Permission Form
  - Form 2-2015 Contractor Bid Form
  - Form 3-2015 Property Owner Installation Permission Form
  - Form 4-2015 Property Owner Final Acceptance Form
- 2. Form 1-2015 starts the process. (Available tonight.)
- 3. Form 2-2015 determines eligibility.
- Goal = 3-4 weeks from Form 3-2015 to Form 4-2015.



## For Further Information . . .

#### Scott Boettcher, Staff

Chehalis River Basin Flood Authority 360/480-6600

scottb@sbgh-partners.com

#### Mark Riebau, Technical Consultant

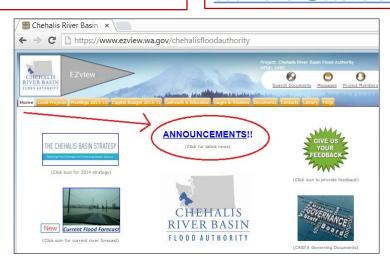
French and Associates 206/245-8552

riebau@comcast.net

#### Alan Vanell, Bucoda Representative

Chehalis River Basin Flood Authority 360/480-9873

counvanell@scattercreek.com





Thank You . . .

# Thank You!

#### Note:

This Presentation is Available at "Chehalis River Basin Flood Authority" Website

at www.ezview.wa.gov/chehalisfloodauthority.

