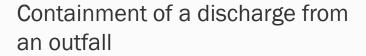


What do booming strategies look like?







Exclusion boom across offchannel habitat


Deploying a deflection/ collection boom in a fast water river

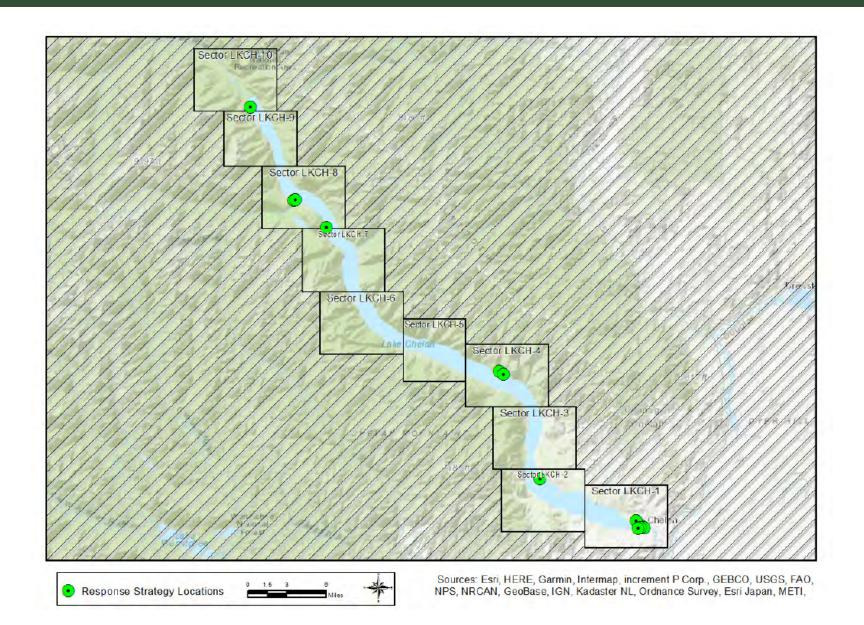


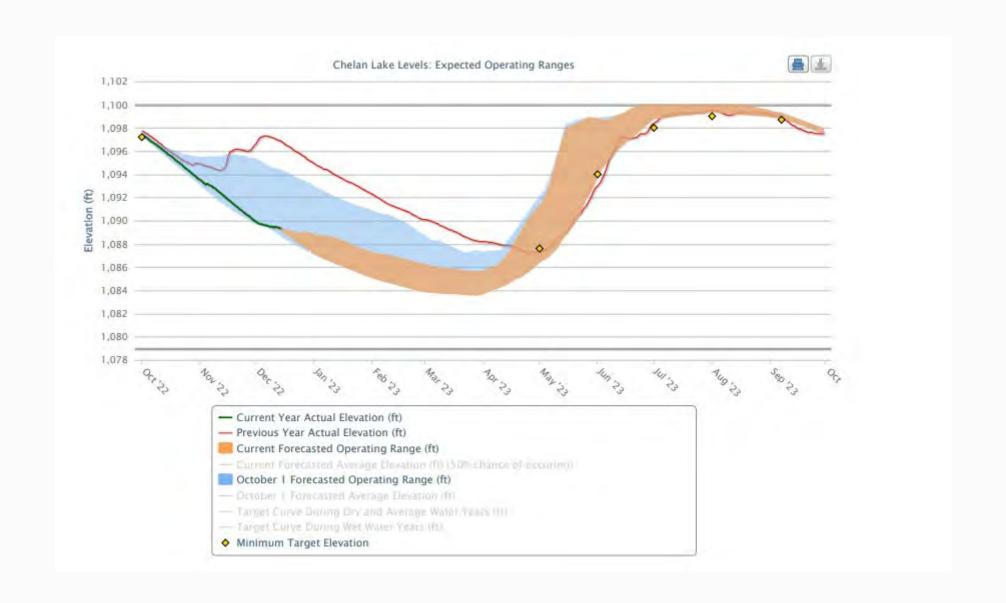
Lake Chelan Stats

- Last update 2015
- Updated Response Strategies and Priorities (2-pagers)
- New Resources at Risk Section
- Starting Strategies: 13
 - Revisions: 6
 - Deleted: 1
 - Proposed: 1


Area Familiarization







Risks in LKCH GRP










Strategies - Recommended Removal




LKCH 108.5 Lucerne Landing

- Containment, 500' boom
- Issues/Concerns: Redundant of strategy 108.5
- Recommendation: Removal
- Recommended by: Planners




Strategies - Proposed





LKCH 116.0 Painted Rocks

- Exclusion, 500' boom
- RAR: Cultural Resources
- Issues/Concerns: Delicate area, difficult to deploy boom
- Recommended by: NPS, Planners











Looking South

Looking North

Strategies – Recommended Changes



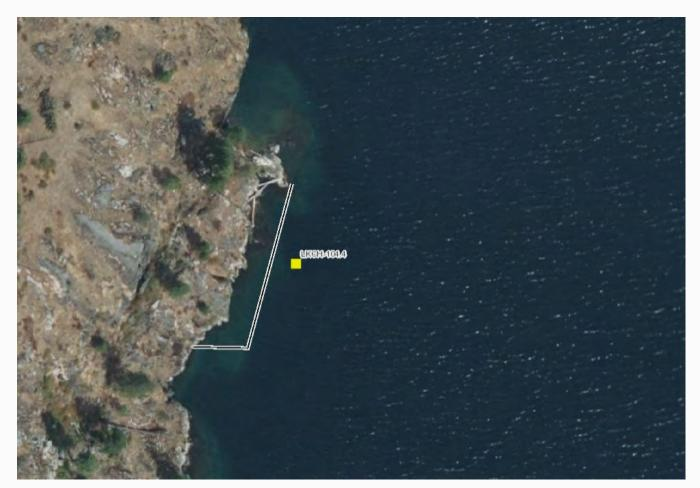


All Strategies Assigned New BL/SA

- SA/BL LKCH-52.8 Old Mill Park
- Only boat launch available for use at all water levels
- Plenty of on-site parking
- Somewhat centrally located in Manson

LKCH 104.4 Lake Chelan

- Exclusion 250' B3 boom
- Issues/Concerns: Update boom/length to reflect current practices.
- Recommendation: 300' B2
- Recommended by: Planners
- RAR: Sensitive cultural resource



LKCH 61.0 Lake Chelan (Chelan)

- Collection 500' B3 boom
- Issues/Concerns: Adjust boom angle to better facilitate collection
- Recommendation: 500' B2
- Recommended by: Planners
- RAR: Power generation





LKCH 60.9 Lake Chelan (Chelan)

- Collection 300' B3 boom
- Issues/Concerns: No vac truck listed.
- Recommendation: Added vac truck
- Recommended by: Planners
- RAR: Power generation



LKCH 58.9 Chelan/Spaders Bay

- Exclusion 1150' B3 boom
- Issues/Concerns: Update boom/length to reflect current practices
- Recommendation: 1200' B2
- Recommended by: Planners
- RAR: Sensitive cultural resource




LKCH 48.0 Willow Point Park


- Exclusion 1050' B3 boom
- Issues/Concerns: Update boom/length to reflect current practices
- Recommendation: 1000' B2
- Recommended by: Planners
- RAR: Sensitive cultural resource



LKCH 37.0 Dutch Harbor

- Exclusion 650' B3 boom
- Issues/Concerns: Update boom/length to reflect current practices, moved anchor
- Recommendation: 700' B2
- Recommended by: Planners
- RAR: Sensitive cultural resource





Questions?